Quick guide for SQL-POS DISCOUNT METHODS

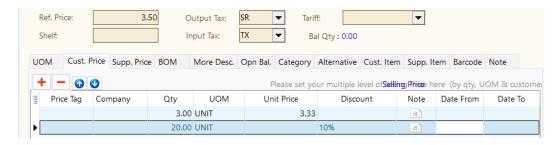
DISCOUNT METHODS	PRIORITY
Cust. Price Discount	1
Category Discount	2
PriceTag Discount	3
Stock Group Discount	Always apply when available

(Click to download quick guide)

Buy 1 Free 1	Always apply when available
Buy 1 Discount Next	Always apply when available
Mix N Match	Always apply when available

,	Sum Discount	(Total)	Always apply when available				
	Sum Discount						
	+ -						
1	PriceTag	From Start	To Date	if amount >=	Discount		
	<none></none>	08/06/2022	09/06/2022	150.00	10%		
	Dealer	08/06/2022	09/06/2022	500.00	15%		

Cust.Price (SQL Acc)



Line 1: Change Selling Price to 3.33 per unit when quantity is equal and greater than 3 unit.

Line 2: Apply 10% when quantity is equal and greater than 20 unit.

UO	M Cust. P	rice Supp. Price	BOM	More Desc.	Opn Bal.	Category	Alternative	Cust. Item	Supp. Item	Barcode	Note	
Please set your multiple level of Selling: Price: here (by qty, UOM & customer												
∄	Price Tag	Company	Qty	UOM	Un	it Price	Disco	unt	Note	Date From	Date	e To
•)ealer		0.00	UNIT			10%		a"			

Apply 10% discount for Dealer PriceTag, any Quantity any Date.

Price Tag	Company	Qty	UOM	Unit Price	Discount	Note	Date From	Date To
Dealer		0.00	UNIT		10%	a		
Dealer		10.00	UNIT		20%	a		
Dealer		20.00	UNIT		30%	a	08/06/2022	15/06/2022
▶ Dealer		30.00	UNIT	10.00		a	08/06/2022	09/06/2022

Line 1: Apply 10% discount for Dealer PriceTag, any Quantity any Date.

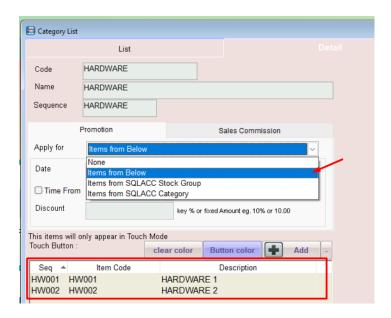
Note. If set Qty=1, 0.001 ~ 0.999 are not applicable.

- Line 2: Apply 20% discount for Dealer PriceTag when quantity equal and greater than 10 Unit.
- Line 3: Apply 30% discount for Dealer PriceTag when quantity equal and greater than 20 Unit on given date range.
- Line 4. Apply selling price to 10.00 for Dealer PriceTag when quantity equal and greater than 30 unit given date range.

Category Discount. (Going to depreciate, please use Stock Group Discount.)

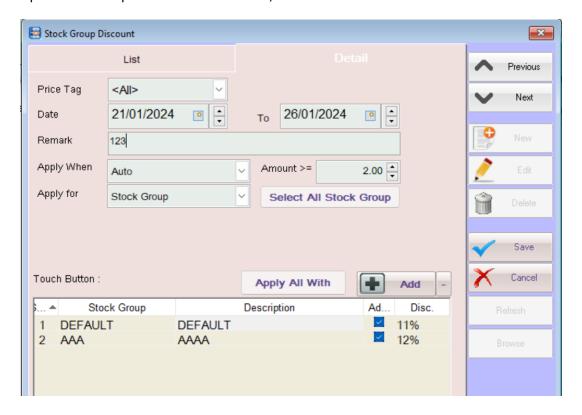


Apply for: Items from Below:

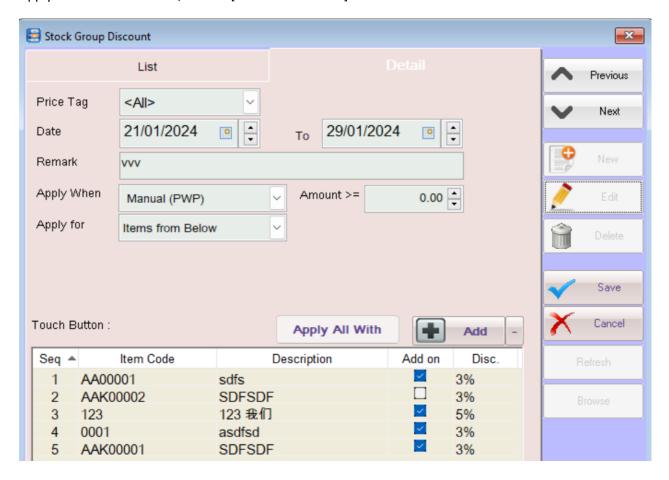


Stock Group Discount

Open Stock Group Discount at Stock Item, More Menu.



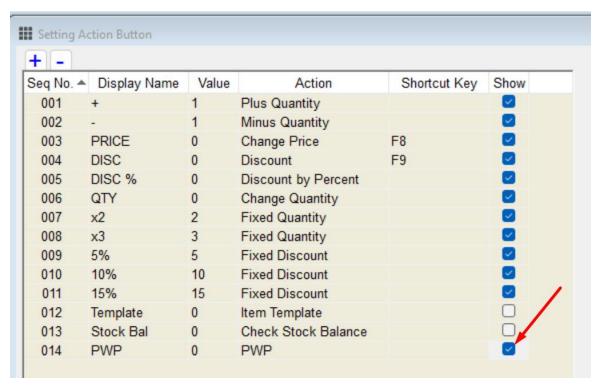
Apply for: Particular Items, select: [items from below.]

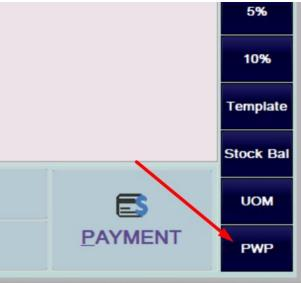




To start implementing PWP Discount, need manual click PWP button to activate.







Once start implementing the PWP, PWP logo will appear.



There is 2 type of discount, 1) override discount 2) Add on Discount.

Add on eg. Unit Price RM100, Cust. Price provide 10% discount, with PWP item add on 5% discount



RM100 - RM10 (10%) = RM90 - RM4.50 (5% of RM90) = RM85.50

Discount syntax: 10%+5%



If didn't tick, Add on Disc check box, mean override, selling price will be RM100 – 5% = RM95